


KOFOLA S.A. GROUP 9M/2015 RESULTS

Investor presentation2 November 2015





- Kofola Group
- Summary of results and market conditions
- Markets, trends and strategy
- Profile and history
- Shares and shares' price
- Contact



Kofola Group key highlights

- One of the leading soft drinks producers and distributors in the Central and Eastern Europe
- Operations in the Czech Republic, Slovakia, Poland, Slovenia; a production associate in Russia
- 1 900 employees mainly in the Czech Republic and Poland

- Diversified portfolio of strong and awards winning brands
- Achieving successes in the market for 20 years





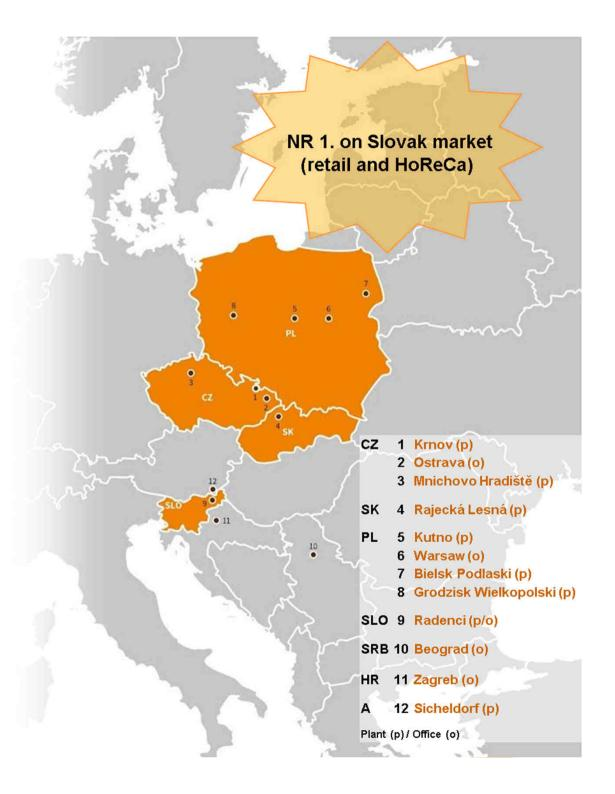
Key financial data [MPLN]

Segment revenues*	9M/2015	%
Carbonated beverages	405.3	48%
Waters	227.2	27%
Syrups	107.3	12%
Non-carbonated beverages	55.9	7%
Other	48.8	6%
Total	844.5	100%
EBITDA*	150.1	
Total assets	1 326.5	
Equity	454.0	
Net debt	205.4	
Net debt/EBITDA**	1.16	
Net debt/Equity	0.45	
EPS attributable to the shareholders of parent company [PLN/share]	2.07	

^{** 12-}month adjusted EBITDA, including Radenska



Kofola Group results in 9M/2015 Investor presentation



^{*} adjusted for one-offs (see slide 15)

Our main brands





















RAUCH











New products in 9M/2015





Hoop Cola Coconut 2I limited edition



New interesting coconut taste for HOOP cola. Product is available on Polish market in PET bottles of 2.0l.



Jupí Cherry





New taste of popular Jupi syrups will support strong position of this brand on the Czech and Slovak market. Syrup is produced on the hot bottling line without using preservatives. Product is available in PET bottles of 0.7l in the Czech and Slovak market.



Kofola Apricot 0.5I





Kofola family has new member. The apricot joins the original, citrus, cherry, extra herbs, vanilla and guarana flavours. The product is available in PET bottles of 0.5l on the Czech and Slovak market.



Top Topic Orange + Raspberry 1.5I, 0.5I, KEG





Popular Top Topic has new refreshing taste – orange and raspberry. The products are available in PET bottles of 1.5l, 0.5l and in KEGs on the Czech and Slovak market.



Kofola Group results in 9M/2015 Investor presentation



New products in 9M/2015





Hoop Cola Cherry 1I – new format

New format of the cherry Hoop Cola that is now available in 1I PET bottles on the Polish market





Kofola 0.2I - new design

New design of the original taste Kofola glass, mainly for gastro segment. Product is available on the Czech and Slovak market.







Arctic – new design

New design of natural and flavoured Arctic water PET bottles is now available on the Polish market.





Rajec Elderberry 1.5I, 0.75I

New taste flavoured water in PET bottles is now available on the Czech and Slovak market.

All Rajec products are now without preservatives.









New products in 9M/2015

Markets



Rajec infant water – new format



New format of the Rajec baby water is now available in 0.75l PET bottles on the Czech and Slovak market



Rauch products



Exclusive distribution of Rauch products in the Czech Republic and Slovakia.





















and more...



Successes and awards in 2015



Czech TOP 100 – Kofola a.s. is the third most admired company in the Czech Republic in 2014. Continuously in top 5 since 2007.

Best Buy award - Radenska Classic received the Slovenian consumers award for the best balance between price and quality in the category of sparkling water.





AGRA 2014 – Radenska's products were awarded golden medal at the 18th International Assessment of fruit juice drinks and bottled water on 52. International Agricultural Fair AGRA.

Trusted Brand – Radenska received a Trusted Brand award in the category of bottled waters. This prize is awarded based on European consumer research, organized by magazine Reader's Digest worldwide for 15 years; in Slovenia for 9 years.





Product of the Year – Radenska IN received Product of the Year award – research made by company Nielsen; they have selected a total of 22 innovative products and services.





Successes and awards in 2015



Product of the Year – children beverages Jupik and syrups Paola were awarded the prestigious title Product of the Year by consumers in Poland.

CFO of the year – Daniel Buryš, Group Chief Financial Officer, was awarded CFO of the year in the Czech Republic by The Club of Financial Directors.





Kofola a.s. Czech Republic awarded **TOP employer** in FMCG business sector by the Association of Students and Graduates.

Golden Dolphin – Jiří Vlasák, Marketing Director of Kofola CS obtained the Golden dolphin award from the Czech marketing society for projects supporting successful strategy by developing marketing tools







Successes and awards in 2015



ARCTIC+ functional water brand from Hoop Polska became a Finalist of **2015 Global Bottled Water Awards**. Our functional water was appreciated as a Finalist in two categories:
Best Functional and Best Label. The awards were a highlight of the 12th Global Bottled Water
Congress.





Key events in 2015

Group restructuring	In October 2015, Kofola ČeskoSlovensko a.s., a Czech-based company, became a parent company of Kofola S.A. and of the whole Kofola Group. Kofola ČeskoSlovensko currently prepares IPO at the Prague Stock Exchange.
	The Group acquired 97.62% share in Radenska d.d., Slovenian nr. 1 producer of mineral and spring water products.
Acquisition of Radenska	The transaction constitutes great opportunity for the Group to establish its presence in another European region. The Group will utilise the synergies coming from use of its know-how, efficient processes and innovations and is looking forward to develop and further build the Radenska brand. Also the Group anticipates that the acquisition of Radenska will support its expansion possibilities in the Adriatic region.
Acquisition of WAD GROUP	The Group concluded sales and purchase agreement to acquire 100% share in WAD GROUP a.s., owner of 40% share in WATER HOLDING a.s., one of the leaders on Slovak bottled water market. Key brands of the group are Budiš, Fatra, Gemerka and Zlatá Studňa. The transaction is subject to antimonopoly office approval that is currently in progress.
Distribution of Rauch products	Since the beginning of 2015, the Group is the exclusive distributor of Rauch products in the Czech Republic and Slovakia, which enhanced Group's comprehensive and high-quality portfolio.
Direct distribution in the Czech Republic	Direct distribution launched in the Czech Republic in October 2014 brings positive implications resulting from the utilisation of know-how gained in Slovakia where the direct distribution started in 2009.










- Kofola Group
- Summary of results and market conditions
- Markets, trends and strategy
- Profile and history
- Shares and shares' price
- Contact



Market conditions in 2015

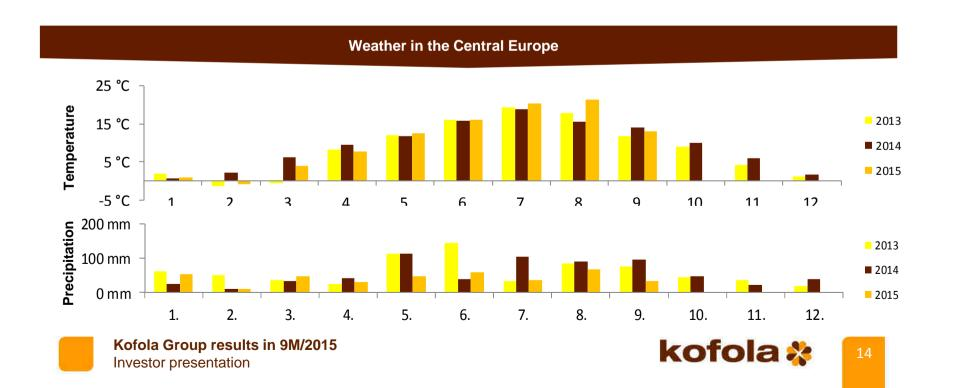
Macroeconomics

Market / competition

Regulation

- o increasing household consumption
- decreasing household unemployment and increasing real wages
- o stabilization of raw material prices
- stabilisation of consumption in the most profitable gastro segment
- faster increase of turnover in discount chains

o stable environment



Financial results of KOFOLA Group 9M/2015 [TPLN]

9W/2015 one-offs	IFRS	One-off transactions		Adjusted
Revenue	839 128	5 327	*	844 455
Cost of sales	(492 682)	(3 374)	*	(496 056)
Gross profit	346 446	1 953		348 399
Selling, marketing and distribution costs	(212 992)	577	*	(212 415)
Administrative costs	(49 984)	2 528	**	(47 456)
Other operating income/(expense), net	(9 555)	13 506	*	3 951
Operating result	73 915	18 564		92 479
EBITDA	131 582	18 564		150 146
Finance costs, net	(11 272)	-		(11 272)
Income tax	(8 289)	(3 527)		(11 816)
Net profit for the period	54 354	15 037		69 391
- attributable to shareholders of the parent	54 064	15 037		69 101

Comment:

One-off transactions 9M15

- * HOOP Polska Sp. z o.o. incurred net costs of PLN 12 996 thousand relating to qualitative product complaints connected with the poor quality of packaging material. Tax applies at 19%.
- ** Kofola S.A. incurred costs of PLN 1 612 thousand relating to group restructuring advisory. Tax applies at 19%.
- ** Kofola a.s. (SK) incurred costs of PLN 916 thousand relating to advisory for WAD Group acquisition. Tax applies at 19%.
- * Kofola CS a.s. recorded a provision of PLN 3 040 thousand for costs relating to court litigation against a competitor of the Group for protection against unfair competition and infringement of Kofola trademarks. Tax applies at 19%.

No items treated as one-off in 9M14.

Please note that only adjusted results are commented in the whole presentation, unless stated otherwise.





Financial results of KOFOLA Group 9M/2015 [TPLN]

	9M/2015*	9M/2014**	Change	Change
Revenue	844 455	726 239	118 216	16,3%
Cost of sales	(496 056)	(452 358)	(43 698)	9,7%
Gross profit	348 399	273 881	74 518	27,2%
Selling, marketing and distribution costs	(212 415)	(180 072)	(32 343)	18,0%
Administrative costs	(47 456)	(34 415)	(13 041)	37,9%
Other operating income, net	3 951	788	3 163	401,4%
Operating result	92 479	60 182	32 297	53,7%
EBITDA	150 146	111 519	38 627	34,6%
Finance costs, net	(11 272)	(8 311)	(2 961)	35,6%
Income tax	(11 816)	(10 462)	(1 354)	12,9%
Net profit for the period	69 391	41 409	27 982	67,6%
- attributable to shareholders of the parent company	69 101	41 414	27 687	66,9%

Highlights:

- Gross profit increased by 27.2 %
- EBIT increased by 53.7 %
- $\bullet~$ EBITDA increased by 34.6 %

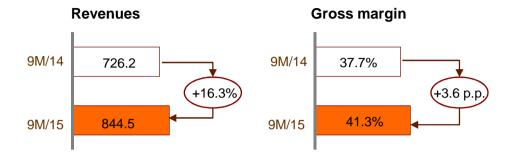


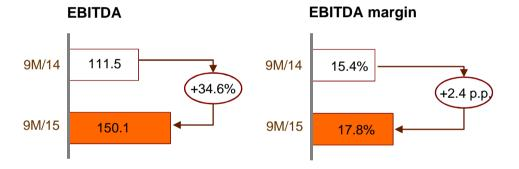


^{*} adjusted for one-offs

^{**} data for 2014 translated into the Polish zloty using the exchange rates from 2015

Financial results* of KOFOLA Group 9M/2015 [MPLN]







Comments on 9M/15 results

- All elements positively influenced by Radenska acquired in March and Rauch products distributed in the Czech Republic and Slovakia since the beginning of 2015.
- Continuous focus on the development of profitable products and customers.
- Gross margin improved as a result of favourable product mix and direct distribution introduced in the Czech Republic at the end of 2014.
- Awards-winning marketing campaigns made impact.
- Radenska performed above expectations and generated 17% of the Group's 9M15 EBIT.
- UGO fresh and salad bars increased revenue by 65.4%.



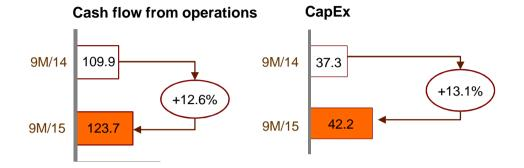


Kofola Group results in 9M/2015 Investor presentation

* adjusted for one-offs; data for 2014 translated into the Polish zloty using the exchange rates from 2015




Financial results of KOFOLA Group 9M/2015 [MPLN]



Total assets*

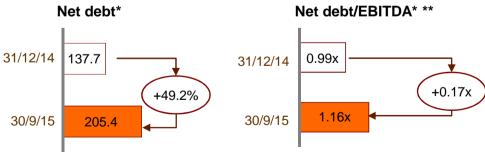
Working capital*



Cash flow and net debt

- Cash flow from operations increased by 13% mainly due to improved profit before tax.
- Strong cash inflow from core business along with its Y/Y increase confirms a robust cashflow performance of the Group.
- With CapEx increased by 13% the Group shows consistent approach to invest and innovate.
- Increase of Net debt and Net debt/EBITDA mainly due to loan to acquire Radenska.

Net debt/EBITDA 1.16x







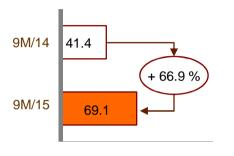
Kofola Group results in 9M/2015 Investor presentation

* adjusted for one-offs; data for 2014 translated into the Czech crown using historical rates
** 12-month adjusted EBITDA, including
Radenska



Financial results* of KOFOLA Group 9M/2015 [MPLN]

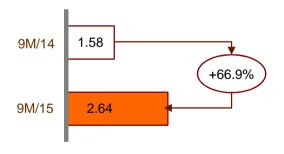
Net profit attributable to shareholders of parent company



Net margin



EPS attributable to shareholders of parent company [in PLN/share]



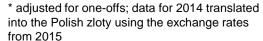
Comments on net result for 9M/2015

- Increase of Net margin by 2.5 p.p.
- Increase of Net profit attributable to shareholders of parent company by PLN 27.7 million.
- EPS 2.64 PLN/share.

Net profit attributable to shareholders of parent company PLN 69.1 million



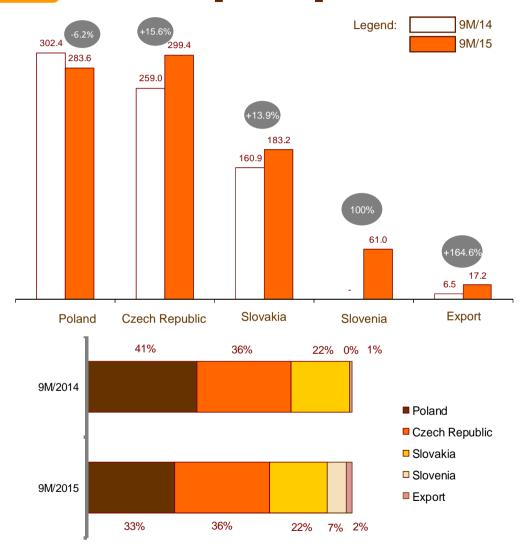






Sales in individual geographical segments*

9M/2015 [MPLN]



Geographical segments

Poland

Revenue decrease by 6.2% caused by lower sales of private labels and underperformance of brands in Traditional channel. Focus on improving the margins on our products in Poland despite the possibility of loosing some part of the volume sold persists.

Czech Republic

Revenues in PLN increased by 15.6% (15.0% in local currency). Increase driven mainly by distribution of Rauch products and strenghtening the position in Impulse segment. UGO fresh and salad bars increased revenue by 65.4%.

In 9M15, the Group was the vice-leader in the soft drinks market and continues to strengthen its position (both in retail and HoReCa channel).

Slovakia

Revenues in PLN increased by 13.9% (14.4% in local currency). Increase driven by distribution of Rauch products and improved sales in Gastro segment.

In 3Q15, Kofola SK had a clear leading position in the retail segment as well as HoReCa segment in terms of market share and became the market leader in the cola beverages segment keeping its leading position in Waters segment.

Slovenia

Radenska acquired in March exceeded expectations and generated about 17% of the Group's 9M15 EBIT keeping its clear leading position in Waters segment.

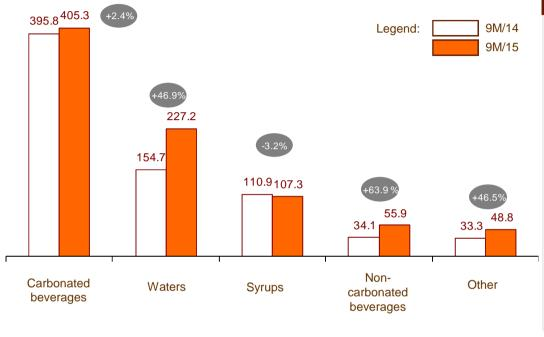


^{*} adjusted for one-offs; data for 2014 translated into the Polish zloty using historical exchange rates



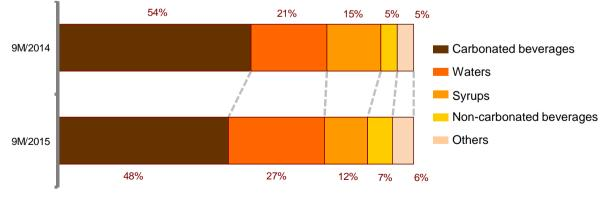
Sales in individual product segments*

9M/2015 [MPLN]



Segment reporting by product groups

- Increased Carbonated beverages segment in the Czech Republic, Slovakia, Slovenia, decreased in Poland.
- Growing Water segment driven mainly by Slovenian Radenska. The Group is a leader of this segment in Slovakia and Slovenia.
- Strong position in the Syrups segment first position in the Czech Republic, second in Slovakia and Poland. Higher competition in syrups segment following the increased marketing activities of competitors mainly in the Czech Republic.
- Strenghtening position in the non-carbonated beverages segment driven mainly by distribution of Rauch products and innovations.
- Significant increase in the Other segment mainly from growing revenues of both UGO fresh and salad bars and energy drink Semtex.






* adjusted for one-offs; data for 2014 were translated into the Polish zloty using historical exchange rates







- Kofola Group
- Summary of results and market conditions
- Markets, trends and strategy
- Profile and history
- Shares and shares' price
- Contact



Estimated position of the Group in the main segments on the retail soft drinks market

Legend: Leader Viceleader	PL	cz	SK	SI
Cola beverages	3	2	(1)	3
Carbonated beverages	1	3	2	2
Waters	-	5	1	1
Syrups and concentrates	2	1	2	-
Beverages for children	4	2	2	-
Energy drinks	-	4	5	-

Comment

- Strong second position on Czech market and leading position on Slovak market.
- Strong position in carbonated beverages segment in Slovakia was achieved due to acquisition of Vinea brand in 2008.
- Nr. 1in the natural spring waters in Slovakia and Slovenia.
 Position achieved due to innovations.
- Jupi is clear leader in the syrup segment in the Czech Republic and viceleader in Slovakia thanks to introduced innovations.
 Second place of Paola syrup in Poland.
- Inovative activities in the segment of beverages for children on Czech and Slovak markets (Jupík, Jupík Aqua).
- Energy drink Semtex since acquisition in 2011 strengthens its position in the Czech Republic and Slovakia.



Approach to market trends and development

HEALTHY FOOD AND BEVERAGES

- More healthy beverages (waters, children beverages) with lower sugar content compared to other competitors and beverages with herbs and trees extracts
- First drinks with stevia (natural sweetener without calories) Kofola bez cukru (Sugar free), Jupík with stevia
- UGO juices, fresh drinks and salad bars
- Hot filling line introduced in 2011 allowed us to introduce many new products without preservatives (syrups, aloe vera drinks, ice teas, beverages for children)
- Promotion of healthy life style (www.hravezijzdrave.cz, www.hravozizdravo.sk, www.trzymajforme.pl)

INCREASING SHARE OF OUTDOOR ACTIVITIES

- Entrance to "on-the-go" market (kiosks, vending machines, gyms, schools, work places etc.)
- Increasing share of small formats in the product
- Increasing number of restaurants supplied by Kofola Group (direct distribution in Slovakia since 2009, in the Czech Republic since 2014)
- Dedicated sales team for gastronomy clients in the Czech Republic

CUSTOMERS LOOK FOR THE VALUE

- Systematical decreasing of production and logistics costs
- Dedicated team to handle the food discount stores and products "Private label"
- Focus on value added for customers

PRICES OF RAW MATERIALS

- Search for alternative suppliers
- Bottle weight reduction
- Healthy drinks with lower sugar content
- Increasing the share of recycled granules

GLOBALIZATION AND GROWING INDIVIDUALISM


- Using production/distribution licenses, introduction of global brands in CEE markets (e.g Rauch, Pepsi, Orangina, Pickwick Ice Tea, RC Cola, Evian, Badoit)
- Innovations acceptable for the majority of customers
- Engaging the customers in the promotion of positive emotions related to Kofola Group's brands







- Kofola Group
- Summary of results and market conditions
- Markets, trends and strategy
- Profile and history
- Shares and shares' price
- Contact



Mission and vision

Mision:

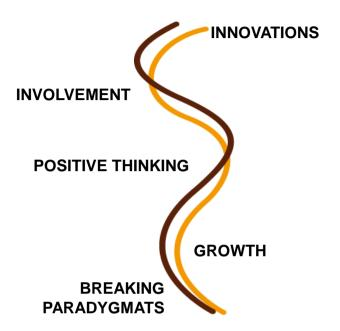
We are Kofola. With enthusiasm we strive for what is truly important in life: to love, to live healthy and always look for new ways.


Vision:

By 2018 we want to become the soft drinks market leader in CzechoSlovakia, the fastest growing soft drink company in Poland, the market leader in Slovenia and successfully enter other Adriatic countries. We want to anchor UGO as the leader and creator of fresh juices and develop neew leg of fresh food business.

Our core competences are our DNA:

- 💸 We aim to be one step ahead
- We are constantly looking for new opportunities to grow
- Our business is created by our consumers, customers, suppliers and employees
- We are bringing emotions
- We work where we are at home and we know the local culture









History of Kofola Group







HoReCa Started in Czech & Slovakia





2008







2015

Acquisition of Radenska, Nº 1 water producer in Slovenia



1960 -Establishment of Kofola brand



2002

Acquisition of Kofola brand and original recipe by predecessor of Kofola CZ Today: Leading brand of Czech and Slovak

2003

Today Kofola is No.1 in **HoReCa** market in Slovakia and no. 2 in Czech Rep with market shares at CZ: 23.8% SK: 36.5%

2007 Rajec Brand **Built from** scratch, now No 1 in Slovakia

Acquisition of qooH) qooH and Paola brands) Today: Leading svrup brand and 3rd cola brand in **Poland**

+4.9%

CAGR* since acquisition Acquisition of Vinea brand in Slovakia (most popular CSD in Slovakia) Today: Vinea is No.1 in carbonated beverages category in Slovakia

CAGR* since acquisition

Acquisition of **Ugo** group (fresh juices) Today: growing number of fresh Bars from 12 to 59

2012

+167.3%

CAGR* since acquisition Conditional agreement to acquire 40% stake in Water Holding **Group (leading** Slovakian water producer), brands: Budiš, Fatra, Gemerka and Zlata Studna.

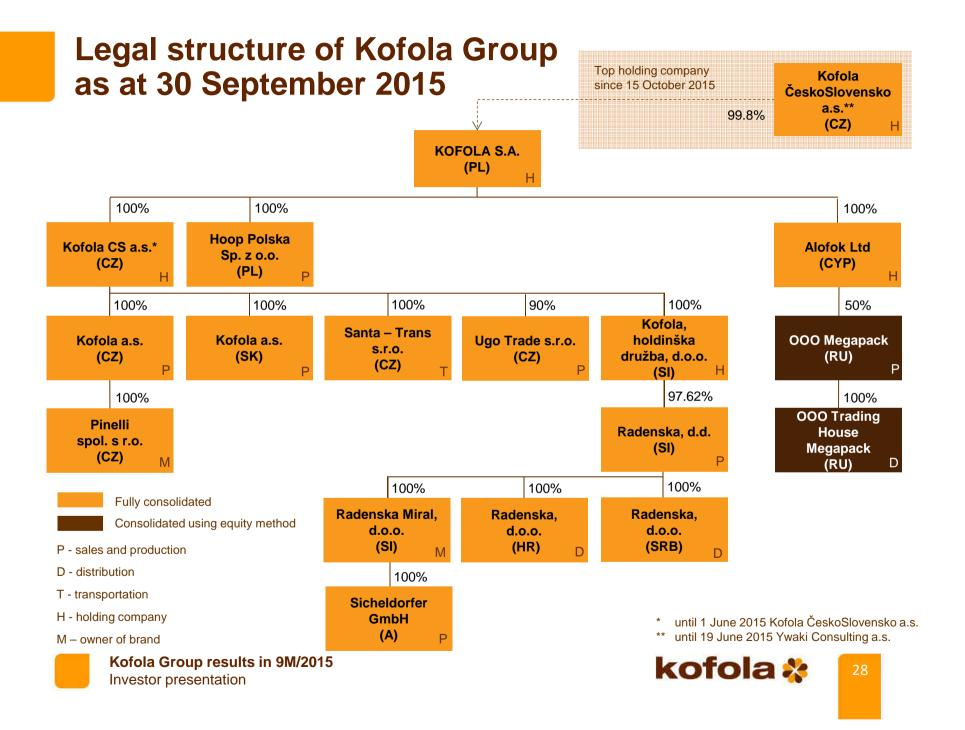


market

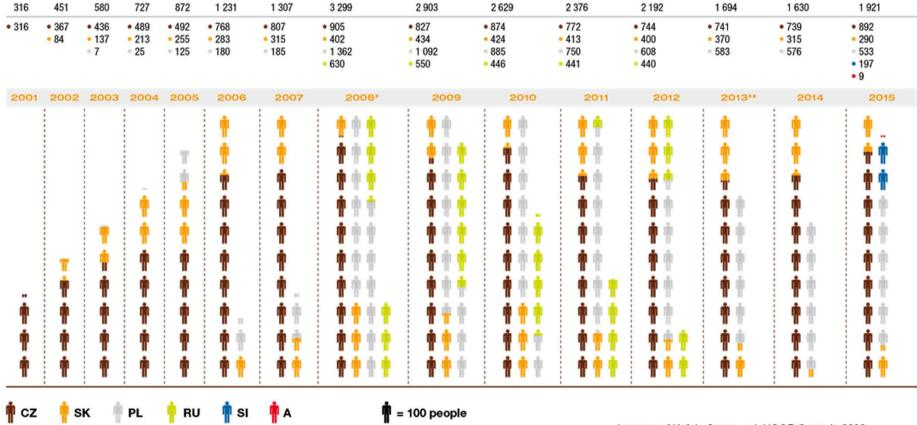








Number of employees



^{*} merger of Kofola Group and HOOP Group in 2008





^{**} since 2013 the Group accounts for Russian operation as an investment in associate and so the number of employees of the Russian operation is not included in total employees number

Distribution channels

	PL	CZ	SK	SI
Modern channels (retail chains)				
Traditional channels (wholesalers and distributors)				
HoReCa				
B2B (private labels, co-packing, toll-manufacturing)	•	•		
Direct distribution		•		
Vending machines				
Fresh Bars				

Comment

- Kofola Group has a strong position in modern channels (in both supermarkets and discount stores in all countries).
- Although, the sales activity slowly moving to modern distribution channels, traditional channels remains the second strongest channel.
- Very strong position of HoReCa channel in Czech and Slovakia where Kofola is sold from kegs. Increasing market share in Slovenia.
- Segment B2B requires unique knowledge. We produce and sell private labels for our strategic partners as well as products of global beverages producers. Toll-manufacturing contract with the worldwide Top beverages manufacturer.
- Direct distribution (DD) was fully launched in Slovakia since 4Q/2009 and in the Czech Republic from 4Q/2014.
- UGO fresh bars operating since 2012, expanded by acquisition of Mangaloo group in 2014. Number of own fresh bars and salad bars increased from the beginning of 2015 from 23 to 28 (22%) and franchised fresh bars from 27 to 31 (15%). First new-generation restaurant "Na Grilu" launched in 8/2015.





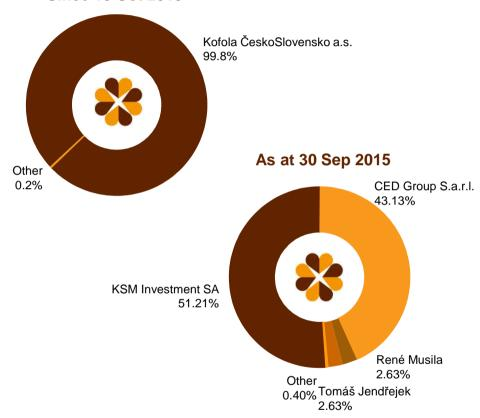


- Kofola Group
- Summary of results and market conditions
- Markets, trends and strategy
- Profile and history
- Shares and shares' price
- Contact



Shareholders structure

Since 15 Oct 2015



Share capital comprises 26 159 806 shares in following structure:

13 075 780 shares in series A-E approved for trading

13 084 026 shares in series F-G not in trading



Equity

Shares buy back

- On 2 April 2014 and 26 May 2014 the Company acquired 9 624 shares representing 0.0368 % of share capital, for PLN 362 thousand. Reduction of the share capital was registered by the Court on 7 January 2015.
- On 13 August 2014 and 22 May 2015 the Company acquired in total 573 own shares representing 0.0022 % of share capital, for PLN 21 thousand. Reduction of the share capital was registered by the Court on 26 August 2015.
- On 19 August 2015 and 24 August 2015 the Company acquired in total 53 985 own shares representing 0.2064
 of share capital for PLN 3 077 thousand.

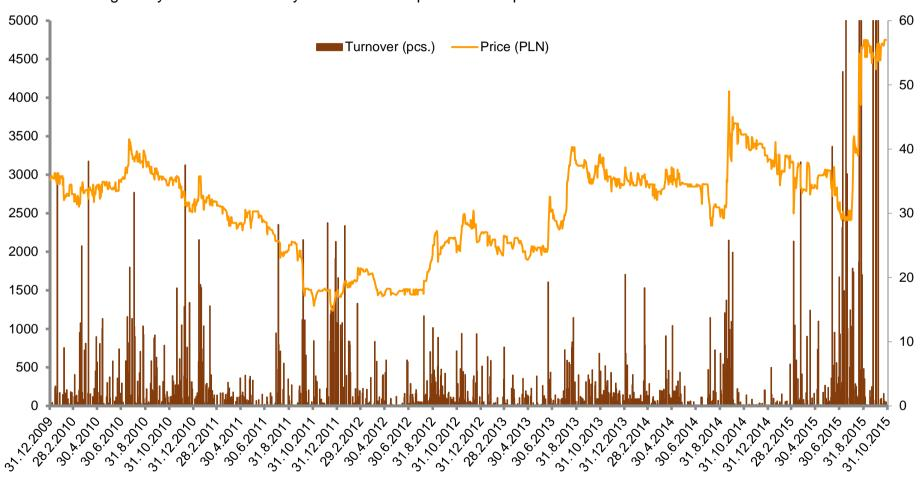
Events after 30 September 2015

- On 12 October 2015, the Company sold 53 985 own shares to Kofola ČeskoSlovensko a.s. for 57 PLN per share.
- On 15 October 2015, KSM Investment S.A., CED Group S.a. r.l., Mr. René Musila and Mr. Tomáš Jendřejek transferred shares they held in Kofola S.A. to Kofola ČeskoSlovensko a.s. as a contribution in kind for Kofola ČeskoSlovensko a.s. s share capital increase.
- As such, Kofola ČeskoSlovensko a.s. became a parent company of Kofola S.A. with 99.8% share on share capital.



Share price and turnover

	9M/2015	2014
Average share price	39.8 PLN	36.0 PLN
Average daily transaction activity	584.7 pcs	162.6 pcs










- Kofola Group
- Summary of results and market conditions
- Markets, trends and strategy
- Profile and history
- Shares and shares' price
- Contact





Should you have any question related to Kofola Group do not hesitate to contact our investor relations office:

Martin Rosypal







e-mail: rikofola@kofola.pl tel.: +420 736 767 078

www.kofola.pl

KOFOLA S.A. ul.Wschodnia 5 99-300 Kutno

Follow us at 🗸 🕇 🗑 in









Disclaimer

- This presentation was prepared by KOFOLA S.A. (the "Company") only for information purposes.
- The only official source of the information related to financial results of KOFOLA S.A., forecasts, successes or ratios related to KOFOLA S.A. are current and periodical reports published by KOFOLA S.A. under the information rules defined by law from 29 August 2005 (public offering and conditions of financial instruments listing in the organized system).
- KOFOLA S.A. is not responsible for the results of decisions made based on information included in this presentation.

